

# Omega Collection

Colours represented are to be used as a guide only. Please refer to manufacturers swatch for a more accurate colour match Please note that colour shadings can vary slightly from each roll of fabric. We cannot guarantee a precise match to these samples or between cut lengths and upholstered good



Soft, Supportive Seating

01/05/2024

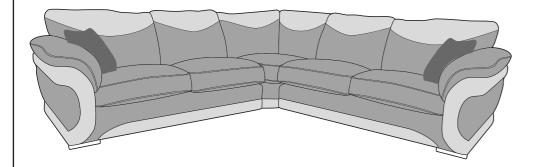
## **OMEGA COVER GUIDE - STANDARD BACK**

#### COVER 1 = OUTER / TRIM / PIPING (EXCLUDING SEAT CUSHIONS) REVERSE OF NONE SCALLOPED PILLOWS & SCATTER CUSHIONS

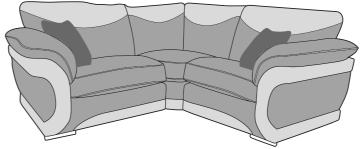
Please use this guide when ordering the following pieces to clarify cover options.

## STANDARD BACK

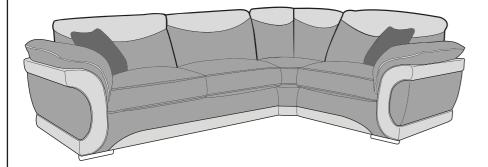
L2, CO, R2 (LH2, COR, RH2) Group



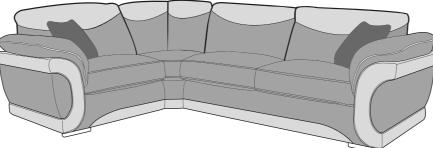
L1, CO, R1 (LH1, COR, RH1) Group

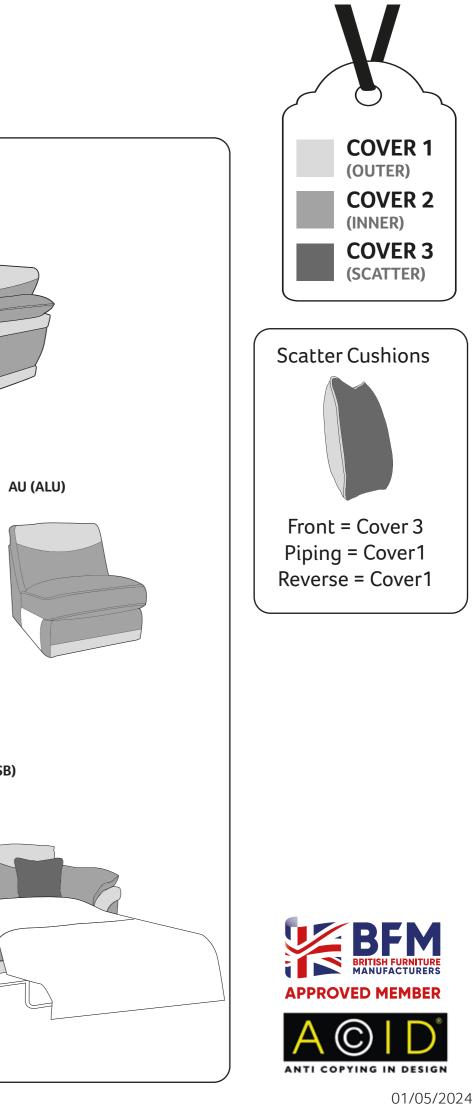


L2, CO, R1 (LH2, COR, RH1) Group

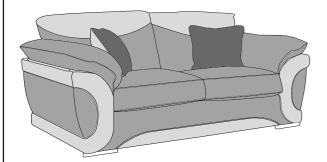


L1, CO, R2 (LH1, COR, RH2) Group



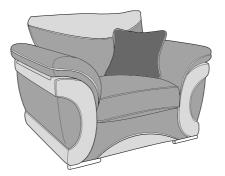


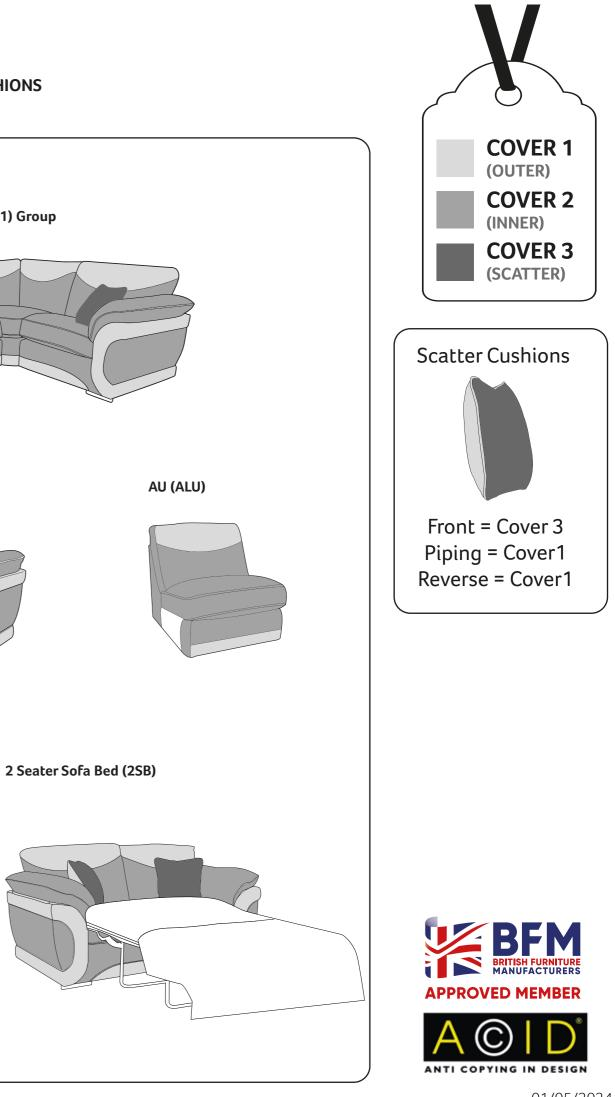
3 Seater Sofa H: 92cm W: 214cm D: 97cm

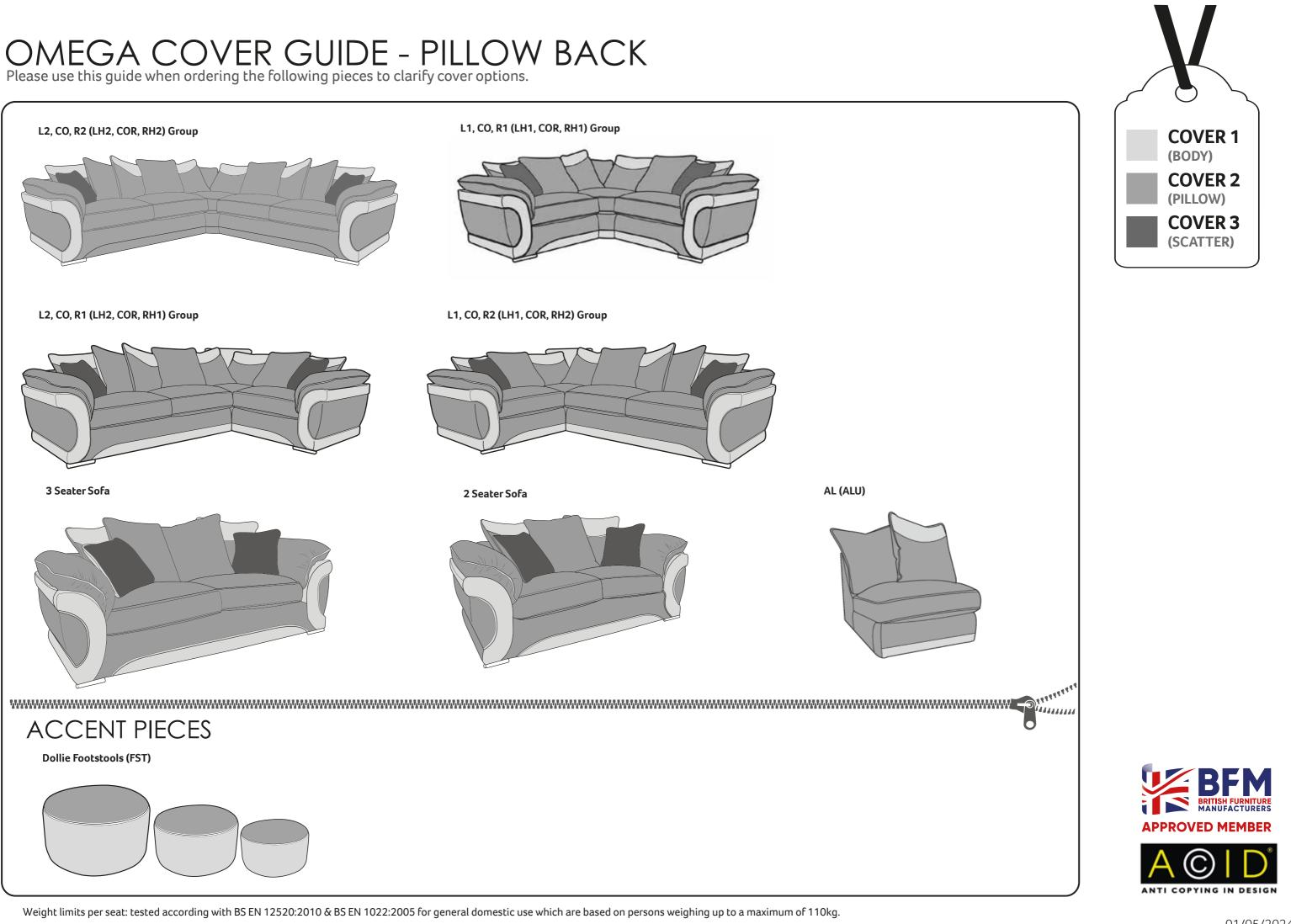




Arm Chair H: 92cm W: 126cm D: 97cm







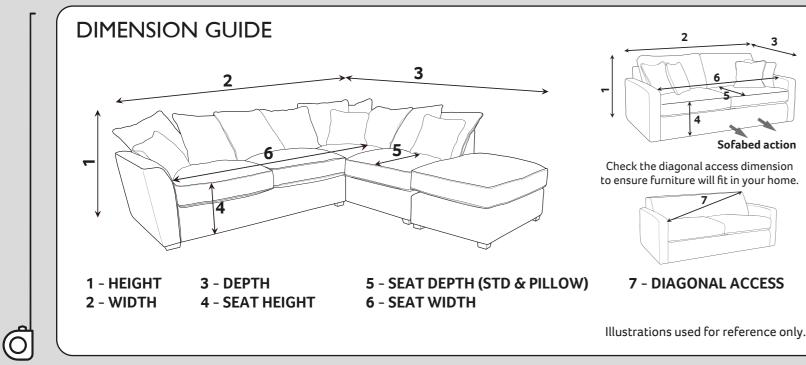
01/05/2024

## OMEGA DIMENSIONS (CM)

AVAILABLE PIECES	HEIGHT 1	OUTBACK	WIDTH 2	DEPTH 3	ARM	I SEATHEIGHT 4	SEAT DEPTH 5	SEAT WIDTH 6	ACCESS DIAGONAL 7	WEIGHT (KG)	PILLOW BACK	SCATTER CUSHION
AVAILABLE FILCES		HEIGHT			HEIGHT						NO.	NO.
L2, CO, R2 GROUP	92	73	293	293	75	55	N/A	N/A	N/A	138	11	2
L1, CO, R1 GROUP	92	73	219	219	75	55	N/A	N/A	N/A	105	7	2
L2, CO, R1 GROUP or	92	73	293	219	75	55	N/A	N/A	N/A	121.5	9	2
L1, CO, R2 GROUP												
L2/R2 UNIT	92	73	187	97	75	55	59	N/A	N/A	53	4	1
L1/R1 UNIT	92	73	113	97	75	55	59	N/A	N/A	36.5	2	1
CO - CORNER UNIT	92	73	106	106	N/A	55	59	N/A	N/A	32	3	N/A
AU - ARMLESS UNIT	92	73	77	97	N/A	55	59	N/A	N/A	24.5	2	N/A
3 SEATER SOFA	92	73	214	97	75	55	59	N/A	N/A	72	4	2
2 SEATER SOFA	92	73	186	97	75	55	59	N/A	N/A	63.5	3	2
ARM CHAIR	92	73	126	97	75	55	59	N/A	N/A	46.5	N/A	1
SOFA BED - STD BACK ONLY												
2S (120CM SOFA BED) STANDARD	92	73	186	97	75	55	59	N/A	N/A	78.5	N/A	2
OPEN DEPTH OF SOFA BED 226CM												
		-				-			-			
ACCENT PIECES												
DOLLIE FOOTSTOOLS (NEST OF 3)	40	N/A	68	68	N/A	N/A	N/A	N/A	N/A	19	N/A	N/A

- \* Hardwood & composite board frame.
- \* Dowelled, screwed, glued & stapled joinery.
- \* Chrome & Wood foot options.

- \* Fibre filled backs for added comfort.
- \* Reversible pillows & back cushions for durability and comfort.
- \* Fibre filled scatters included.
- \* Extraflex high comfort seat cushions



## Extra Flex®

A high density foam base seat interior with a hand-rolled carded fibre, channelled topper which provides both softness and support.

#### CARE GUIDE

Extraflex seat cushions should be **plumped up on a regular basis** to help maintain the aestheticappeal of your upholstery, the plumping of cushions is essential to help retain the comfort andsoftness of any piece of upholstered furniture.

To improve the longevity of your hand-made furniture, we recommend rotating cushions (where applicable).

For further information on maintaining your furniture please refer to the care guide located under the seat platform.

	Beech (Light)	Brown (dark)
FOOT OPTIONS:		

Please note : All dimension are approximate. Allow tolerance of +/- 2.5cm. Depth measurement includes seat cushion overhang.

Wood is a natural product and will vary in shade/colour from item to item. Feet may require fitting.

ST/ A tl 'po per use Ma 3 fo

### SOFABEDS: SLEEP OPTIONS

#### STANDARD ACTION & FOAM MATTRESS

A three fold metal action with a sprung 'polyprop' base. Complemented by a high performance foam mattress. For occasional use only.



- Mattress Thickness: 6cm
- Mattress Length: 185cm

3 fold action is 140Kg total max occupancy weight



Mattress Width:113cm

\* Serpentine seat springs & silent wire.

#### \* Superloop back springs.

