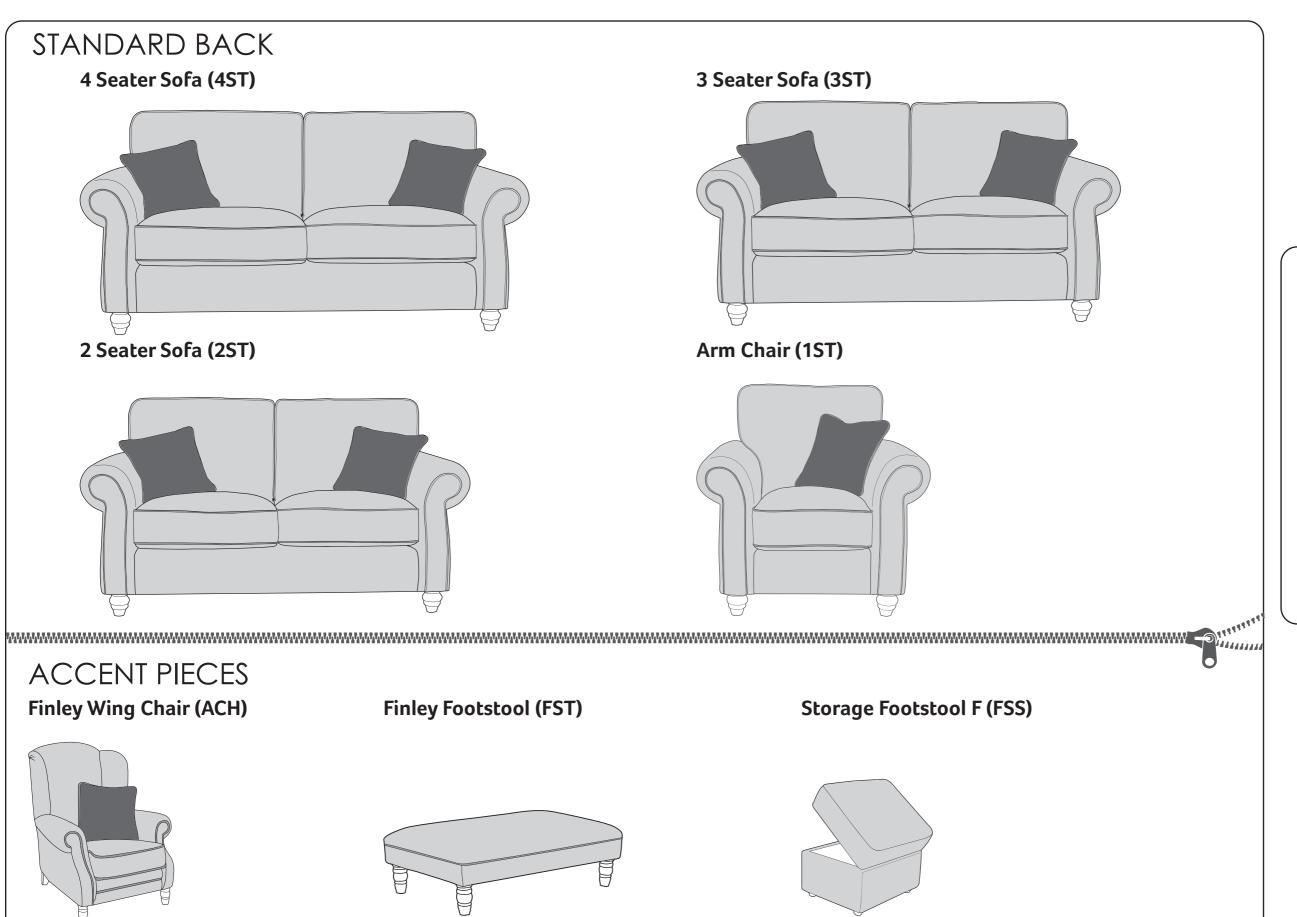


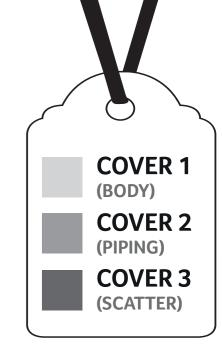
## Finley Collection

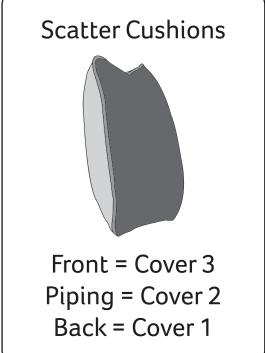


## FINLEY COVER GUIDE - STANDARD BACK

Please use this guide when ordering the following pieces to clarify cover options.









## FINLEY DIMENSIONS (CM)

	HEIGHT	WIDTH	DEPTH	SEAT	SEAT DEPTH	SEAT	ACCESS	WEIGHT	SCATTER
AVAILABLE PIECES	1	2	3	HEIGHT 4	5	WIDTH 6	DIAGONAL 7	(KG)	CUSHIONS
4 SEATER SOFA (4ST)	96	201	96	54	54	148	N/A	60	2
3 SEATER SOFA (3ST)	96	181	96	54	54	128	N/A	55	2
2 SEATER SOFA (2ST)	96	161	96	54	54	108	N/A	51	2
ARM CHAIR (1ST)	96	99	96	54	54	48	N/A	38	1
ACCENT PIECES									
FINLEY WING CHAIR (ACH)	105	84	86	45	55	46	107	33.5	1
FINLEY FOOTSTOOL (FST)	35	106	65	N/A	N/A	N/A	N/A	15.5	N/A
STORAGE FOOTSTOOL (FSS)	45	63	50	N/A	N/A	N/A	75	12.5	N/A

- \* Hardwood & composite board frame.
- \* Dowelled, screwed, glued & stapled joinery.

2

\* Light & Dark Wood foot options.

**DIMENSION GUIDE** 

- \* Award winning foamflex seat interior with 5 year guarantee.
- \* Reversible fibre filled backs for added comfort.
- \* Feather filled scatters included.

Check the diagonal access dimension

to ensure furniture will fit in your home.

5 - SEAT DEPTH (STD & PILLOW)

6 - SEAT WIDTH

- \* Serpentine seat & silent wire.
  - \* Superloop back springs.

Doming Pad

High Density Base



7 - DIAGONAL ACCESS

Illustrations used for reference only.



Our new expertly engineered foam seat interior gives you the comfort of fibre with the retention of foam.

## **CARE GUIDE**

To improve the longevity of your hand-made furniture, we recommend rotating cushions (where applicable).

For further information on maintaining your furniture, please refer to the Care Guide located under the seat platform.



Our foamflex seat interiors have been granted the FIRA GOLD Award, a mark of quality under-pinning all necessary testing of the product materials, design and production techniques.



Convoluted Foam Topper





Antique (dark)





1 - HEIGHT

2 - WIDTH

**FOOT OPTIONS:** 

4 - SEAT HEIGHT

3 - DEPTH